



Ranked 29 out of 200 promis retail centres

BIOPARK

WELWYN HATFIELD JOHN
LIBRARY BOROUGH COUNCIL OFFICES LEWIS WAITROSE SAINSBURY'S BOULEVARD WELWYN GARDEN CITY



## **Transport**

Hertfordshire in the east of England.

Welwyn Garden City Railway Station



**Luton Airport London Stanstead** London Heathrow



**London King's Cross** City (Moorgate) Cambridge



A1 (M) runs past the town to the west M25 (J23) is a 10-minute drive

**Buses** to Hatfield. St Albans. Hemel Hempstead. Watford and Stevenage

# **A Vibrant Place**





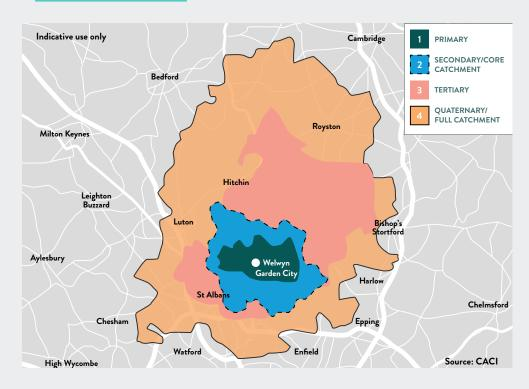






# An Affluent Place

The Howard Centre dominates the retail provision within Welwyn Garden City, providing circa 40 percent of the town's total retail floorspace.



- 1.24 million total catchment
- 200.000 core catchment
- 61% ABC1
- 39.7% affluent achievers and rising prosperity
- 23% families earning in excess of £60k

All stats ref PROMIS

# **A Developing Place**

The Wheat Quarter is an exciting new redevelopment project, that will reinvigorate the former Shredded Wheat Factory site, which lies immediately to the east of The Howard Centre.

- Up to **1,340** new homes
- New 30,848 sq ft civic building
- New **54,852** sq ft of flexible business floorspace
- New 26,800 sq ft International Arts Centre

The development will also include a provision to upgrade the railway footbridge, which will provide a direct link between The Howard Centre and this transformative new residential area.
This extensive residential
development will offer huge
future benefits for The Howard
Centre. The centre will act as
the main amenity hub for the
considerable Wheat Quarter
community; with
residents making use of the centre
to shop, eat, socialise and exercise.
This will increase footfall, dwell
time and spend across the
shopping centre.

The development will also draw the town's retail pitch to the east consolidating the prime pitch within the shopping centre and enhancing the profile of the scheme



The Howard Centre

**Ground Floor** 

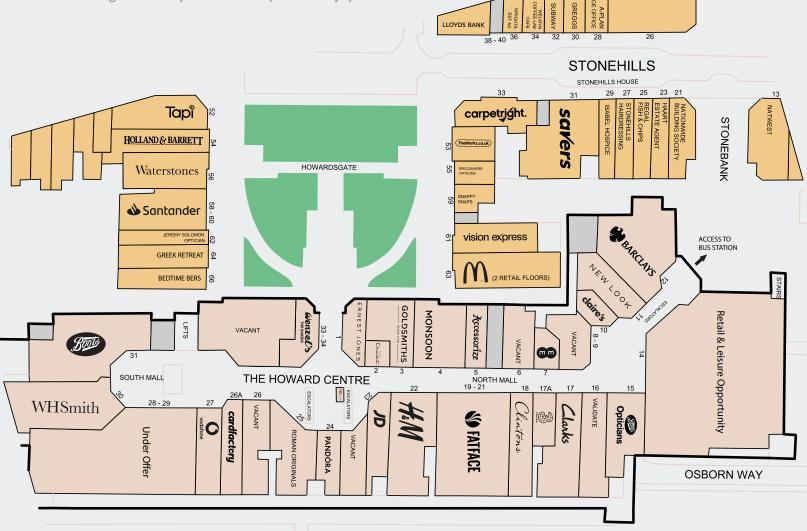
Flexible unit sizes

Flexible lease terms

725 space car park

The Howard Centre is well connected to the town centre with Howardsgate, a beautiful tree-lined boulevard, situated adjacent to our main entrance creating a vibrant place for everyone to enjoy.

WELWYN GARDEN CITY

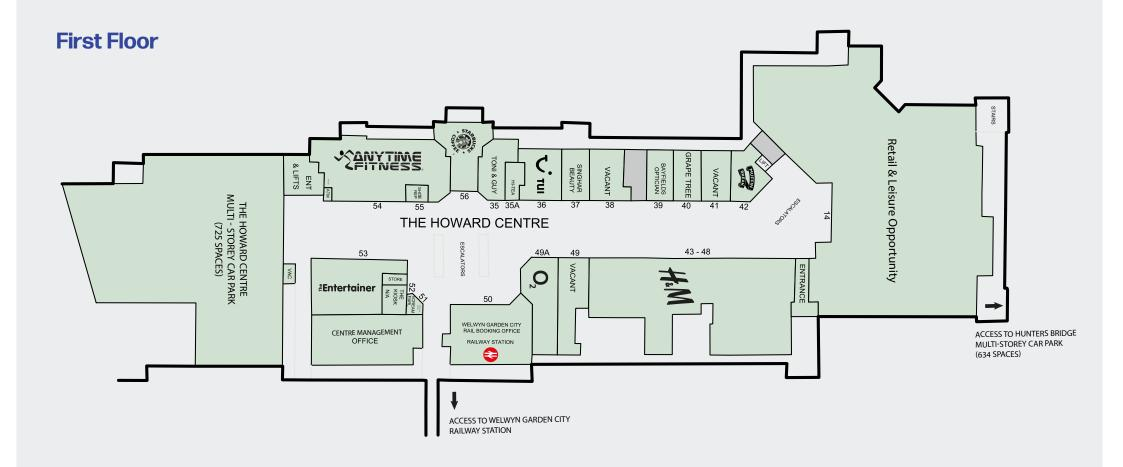


# The Howard Centre

Adjacent **rail** & bus links

Large mix of national brands

200,000 primary catchmer



# Contact



#### **Michael Lockhart**

michael.lockhart@savills.com 07779248780

### **Craig Watson**

craig.watson@savills.com 07866061803

### green&partners

#### **Matt Beardall**

matt.beardall@greenpartners.co.uk 07912746923

### Nicole de Blaquiere

nicole.deblaquiere@greenpartners.co.uk 07789478916

#### Links

The Centre: howardcentre.co.uk

Development: thewheatquarter.co.uk

Development: wgc-southside-mtvh.co.uk

DELANCEY

